

## Journal of Petroleum and Gas Engineering

Volume 5 Number 4 October, 2014

ISSN-2141-2677

demic

aumals

ARE DURING

www.academicjournals.org/jpge

-

## **ABOUT JPGE**

Journal of Petroleum and Gas Engineering (JPGE) is an open access journal that provides rapid publication (monthly) of articles in all areas of the subject such as Petroleum geology, reservoir simulation, enhanced oil recovery, Subsurface analysis, Drilling Technology etc.

The Journal welcomes the submission of manuscripts that meet the general criteria of significance and scientific excellence. Papers will be published shortly after acceptance. All articles published in JPGE are peer-reviewed.

Journal of Petroleum and Gas Engineering is published monthly (one volume per year) by Academic Journals.

**Contact Us** 

Editorial Office:	jpge@academicjournals.org
Help Desk:	helpdesk@academicjournals.org
Website:	http://www.academicjournals.org/journal/JPGE
Submit manuscript online	http://ms.academicjournals.me/

## **Editors**

#### Dr. Chuanbo Shen

Department of Petroleum Geology, Faulty of Earth Resources, China University of Geosciences Wuhan, Hubei 430074, P. R. China.

#### Dr. Amir Hossein Jalili

Research project manager, Gas Science Department, Research Institute of Petroleum Industry (RIPI), Tehran Iran.

#### Dr. Salima Baraka-Lokmane

Senior Lecturer in Hydrogeology, University of Brighton, Cockcroft Building, Lewes Road, Brighton BN2 4GJ, UK.

#### Abouzar Mirzaei-Paiaman

Production Engineer Department of petroleum engineering, National Iranian South Oil Company (NISOC), Iran.

#### Mobeen Fatemi

Department of Chemical and Petroleum Engineering, Sharif University of Technology, Tehran, Iran.

#### Prof. Yu Bo

Beijing Key Laboratory of Urban Oil and Gas Distribution, Technology Department of Oil and Gas Storage and Transportation, China University of Petroleum – Beijing Beijing, P. R. China, 102249.

#### Editorial Board

**Dr. Haijian Shi** Kal Krishnan Consulting Services, Inc., Oakland, CA

#### Dr. G Suresh Kumar

Petroleum Engineering Program Department of Ocean Engineering Indian Institute of Technology – Madras Chennai 600 036 INDIA

Journal of Petroleum and Gas
Table of Contents: Volume 5 Number 4 October 2014
ARTICLES
Research Articles
Development of simple correlations to evaluate the petroleum potential43of Quseir - Safaga oil shale, EgyptMina R. Shaker, Shouhdi E. Shalaby and Tarek I. Elkewidy

### academic Journals

Vol. 5(4), pp. 43-48, October, 2014 DOI: 10.5897/JPGE 2014.0198 Article Number: 5AD451E48215 ISSN 2141-2677 Copyright © 2014 Author(s) retain the copyright of this article http://www.academicjournals.org/JPGE

Journal of Petroleum and Gas Engineering

Full Length Research Paper

# Development of simple correlations to evaluate the petroleum potential of Quseir - Safaga oil shale, Egypt

Mina R. Shaker, Shouhdi E. Shalaby\* and Tarek I. Elkewidy

Faculty of Petroleum and Mining Engineering, Suez University, Egypt.

Received 25 May, 2014; Accepted 10 October, 2014

The specific gravity of oil shale can be used as a practical tool for estimating total organic carbon (TOC) and the oil yield of shales from a given source. Sixteen random oil shale samples, mostly from the Upper Cretaceous Duwi Formation in Quseir - Safaga district in the Eastern Desert of Egypt, were collected. Experiments were conducted to determine the density, TOC and oil yield of such samples. The study has developed empirical correlations that show good relationships between the oil shale density (solid organic and mineral density), its TOC and oil yield. Validation of these correlations has been verified by examining two more samples and tested mathematically. The obtained results of TOC and oil yield from the correlations were not as reliable as values obtained from the experimental work especially for the lower TOC samples. The average error has been evaluated to be 15.9%. However, they are accurate enough for certain processes like oil shale processing, where time and equipment restrictions do not allow experimental determination of the TOC and oil yield, and rapid results are desired. These correlations provide a convenient, nondestructive and rapid means of estimating the oil yield and TOC of shales from the same formation.

Key words: Quseir - Safaga oil shale, correlations, total organic carbon, oil yield.

#### INTRODUCTION

The evaluation of total organic carbon (TOC) of oil shale source rocks is very important for source rock studies as it gives a direct indication about the petroleum generation potential. The oil yield of the oil shale is also an important parameter that needs to be evaluated to give an indication about the potentiality of the oil shale. However, measuring TOC and oil yield are time consuming processes and could not be accessible at the well sites. Fortunately, such parameters are readily correlated with an easily measurable property of the rock which is the density of the solid part of the rock (mineral + organic).

Measuring the solid density is a rapid and practical methodology that preserves the samples and is widely used for evaluating the oil shale petroleum potential (Braun, 1976; Frost and Stanfield, 1950).

The specific gravity of mineral material is around 2.7 and that of organic matter is near 1. Due to the large difference between these two values and because the specific gravity of mineral material does not differ much from 2.7, the specific gravity of the solid part of the black

\*Corresponding author. E-mail: Shouhdi.Shalaby@suezuniv.edu.eg

Author(s) agree that this article remain permanently open access under the terms of the <u>Creative Commons Attribution</u> License 4.0 International License shale is strongly affected by its organic content. The higher the TOC of the oil shale, the lower is its specific gravity. And since the oil yield of black shales is directly related to the organic content, then it is also in some way related to the solid specific gravity. Thus, if the mineral and organic portions of the rock do not vary much across the deposit of interest, a relationship between the solid specific gravity of the oil shale and its organic content and oil yield can be developed and generally applied to the formation (Smith, 1956).

The relationships between the TOC, oil yield, and oil shale specific gravity have been studied by many for the Green River Formation in the US (Braun, 1976; Frost and Stanfield, 1950; McLendon, 1985; Smith, 1956; 1958).

However, no work was found regarding the Egyptian oil shale. This study attempts to employ experimental methods in order to evaluate a relationship between the solid specific gravity, its organic content, and oil yield of black shales in the Campanian - Maastrichtian Duwi Formation of the Safaga - Quseir District, Eastern Egypt. This will in turn provide - an easily accessible method for evaluating the organic content and oil yield of oil shales of such a formation without the need to perform the experiments under concern.

#### SAMPLES AND METHODS

Sixteen oil shale samples were collected from shale stocks stored in phosphate mining areas, formerly produced as tailings, whilst phosphate mining in Duwi Formation was taking place in Qusier-Safaga area in the Eastern Desert of Egypt. The only exception is B3 sample which is a weathered outcrop sample from the Dakhla Formation. It was intended to collect large oil shale blocks as possible to perform the experiments on the core of such large blocks which are supposed to be less weathered than their surfaces. Two more oil shale samples, namely B4 and N2, have been obtained from Beida and Nekheil areas respectively to undergo the same experiments. These samples were used for the purpose of verifying the validity of the resulting correlations. Table 1 shows the samples with their locations and names.

Samples were pulverized for total organic carbon (TOC) determination. The samples were then treated with dilute (10 %) hydrochloric acid (HCI) to remove carbonates. Afterwards, the samples were heated in HCI solution on a hot plate for 2 h to ensure the dolomite was completely dissolved. Then they were filtered and mildly heated to evaporate water and HCI. Finally, TOC was measured on carbonate free samples using a LECO C230 analyzer. This measurement was performed at StratoChem Services Company, Cairo, Egypt. For oil yield measurement, the samples were ground and sieved to mesh size +8 (2.38 mm). A mass of 100 g of each sample was heated in a Vinci retort oven to 500°C at an average rate of 15.3°C/m and left at such a temperature for 1 h. The produced oil and water volumes were later measured. For solid density measurement, the samples were dried in a drying oven to evaporate water so that the weight to be measured would be that of the organic and mineral materials only. Then Helium porosimeter was used to measure the samples' porosity which was then used along with the measured bulk volume to compute the solid volume which - in turn - was used with the measured weightto evaluate the density of the solid (organic plus mineral) partorganic plus mineral matrix densityat 20°C.The magnitude of error resulting from such a temperature is negligible. The bulk volume was measured by immersion of wax

coated samples in water. The oil yield and density measurements were made in the laboratories of Petroleum and Energy Engineering Department, School of sciences, the American University in Cairo.

#### **RESULTS AND DISCUSSION**

Results of TOC, solid (organic and inorganic matrix) density, porosity and oil yield are shown in Table 2. The TOC values of Duwi Formation samples range from 1.07 to 15.90 wt. % (averaging 4.15 wt. %). These TOC values are greater than the 0.5 wt. % threshold value required for a potential source rock to generate hydrocarbons (Peters and Cassa, 1994; Tissot and Welte, 1984).

For the oil yielding samples, Table 2 shows that the oil yield ranges from 1.85 to 26.42 gal/t. Such values are less than those estimated by Tröger (1984). This could be attributed to the difference in the used retorting technique and the longer atmospheric exposure, which has more affected the samples used here. The Nekheil samples (N and N2) are the most productive, which is in agreement with El-Kammar (1993).

The study arrived at correlations that relate TOC, oil yield, and the solid specific gravity. Such correlations provide practical means to approximately determine the TOC and the oil yield of the black shales of Duwi Formation by just measuring the specific gravity of the solid (organic plus mineral) part of the rock rather than resorting to the time consuming expensive experimental work of determining TOC and oil yield. Presented below are the developed correlations.

#### TOC and oil yield

Figure 1 shows that the oil yield is strongly correlated to TOC. This is reasonable because the TOC is the source of the generated oil. Samples with TOC < 2% do not yield oil. Geochemical analysis of such samples has shown that they contain kerogen of type III and IV (Shaker et al., 2014). Such refractory organic materials do not combust readily at 600°C (Crain, 2013). Thus no oil is produced at the used retorting temperature (500°C). It is important to observe that the validation samples, B4 and N2, lie so close to the correlation line indicating the validity of the derived correlation.

#### TOC and solid density

Figure 2 shows an obvious relationship between TOC and the solid specific gravity. It shows that the relationship is restricted to samples with TOC > 2%. Samples with TOC < 2% are divided into three categories:

(1) Outcrop sample: Sample B3, which is the only highly weathered sample due to its nature as an outcrop sample. It has a low specific gravity despite its low TOC.

Location	No. of Samples	Names of Samples
Abu-Shgeila	2	AS1
		AS2
Abu-Tundub	1	AT
Beida	4	B1
		B2
		B3
		B4
Hamrawin	3	HR1
		HR2
		HR3
Farah	2	F1
		F2
Hamadat	1	н
Nekheil	2	N1
		N2
Um-Elhwaitat	3	UH1
		UH2
		UH3

Table 1. Samples information.

Table 2. Results of retorting process, density and porosity measurements.

Comula	тос	Solid	Porosity	Oil	Oil Yield		
Sample -	wt.%	sp. gr.	fraction	cc/100g	gal/ton	cc/100g	
AS1	1.37	2.13	0.035	0.00	0.00	12.1	
AS2	1.09	2.265	0.146	0.00	0.00	11.3	
AT	12.9	1.83	0.047	8.10	21.40	6.3	
B1	4.04	2.42	0.217	1.40	3.70	4.1	
B2	2.39	2.5	0.095	1.15	3.04	5.7	
B3	0.37	2.27	0.106	0.00	0.00	9.3	
HR1	2.14	2.65	0.186	0.80	2.11	3.8	
HR2	1.69	2.51	0.165	0.00	0.00	4.6	
HR3	5.04	2.36	0.220	2.20	5.81	6.5	
F1	2.88	2.53	0.232	1.40	3.70	5.1	
F2	3.13	2.35	0.232	1.40	3.70	8.3	
н	1.26	1.98	0.127	0.00	0.00	10.2	
Ν	15.9	1.66	0.014	9.30	24.57	4.6	
UH1	1.07	2.19	0.152	0.00	0.00	9.1	
UH2	4.98	2.23	0.134	2.70	7.13	8.4	
UH3	2.43	2.35	0.059	0.70	1.85	12.4	
B4	10.38	1.96	0.052	6.05	15.98	4.3	
N2	17.43	1.61	0.014	10.00	26.42	4.8	

This could be due to its high water content. Water has a specific gravity near one which is low as compared to the solid matrix specific gravity. Thus the high water content

contributes to a noticeable reduction in the specific gravity.

(2) Low specific gravity samples: This category includes

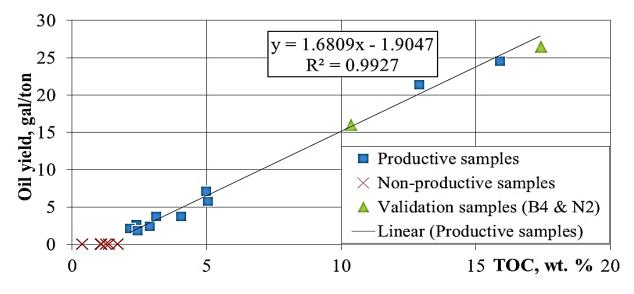


Figure 1. Oil yield vs. TOC for the 16 original samples plus the two validation samples.

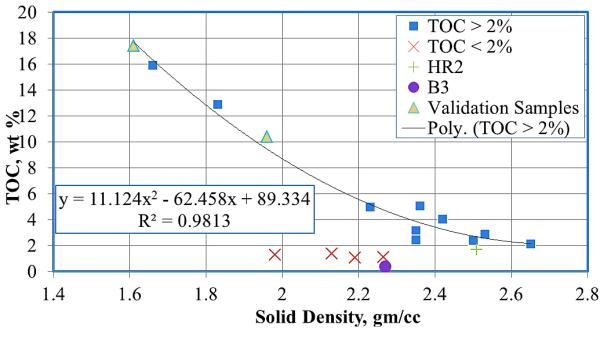


Figure 2. TOC vs. solid density.

AS1, AS2, H and UH1. Although such samples have low TOC, they have low specific gravity. This could be attributed to the high water yield of such samples which is among the highest water yields. This could be the factor responsible for the noticeably low specific gravity.

(3)High specific gravity sample: This includes HR2 sample. It is of low TOC and high specific gravity. This is to be expected, especially that it has low water yield unlike those of categories (1) and (2).

Like the oil yield-TOC correlation, samples B4 and N2

have assessed the correlation's validity. This correlation in Figure 2, provides an easily accessible method to evaluate the TOC on condition that the TOC is higher than 2% for samples from Duwi Formation in Quseir -Safaga area.

#### Oil yield and solid density

Since TOC and solid density are related on one side and

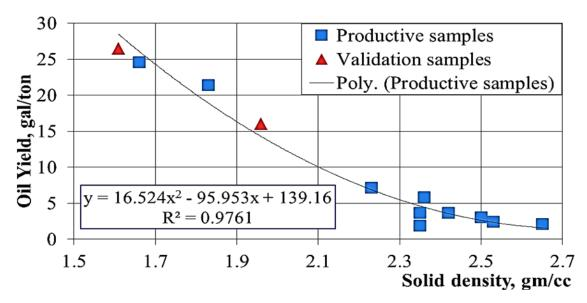


Figure 3. Oil yield vs. solid density.

Table 3. Comparison between true values and correlation based estimates of TOC and oil yield.

Sample	Solid	тос	Oil Yield	Estimated Yield	Difference		Estimated TOC	Diffe	Difference	
	sp. gr.	wt.%	gal/ton	gal/ton	gal/ton	%	wt.%	wt.%	%	
AT	1.83	12.90	21.40	18.90	2.49	11.65	12.29	0.61	4.74	
B1	2.42	4.04	3.70	3.72	0.03	0.72	3.33	0.71	17.52	
B2	2.5	2.39	2.64	2.55	0.09	3.37	2.71	0.32	13.56	
B4	1.96	10.38	15.98	14.57	1.41	8.83	9.65	0.73	7.03	
HR1	2.65	2.14	2.11	0.92	1.19	56.26	1.94	0.20	9.41	
HR3	2.36	5.04	5.81	4.74	1.07	18.38	3.89	1.15	22.83	
F1	2.53	2.88	2.43	2.17	0.26	10.81	2.52	0.36	12.54	
F2	2.35	3.13	3.70	4.92	1.23	33.16	3.99	0.86	27.48	
Ν	1.66	15.90	24.57	25.41	0.85	3.44	16.31	0.41	2.56	
N2	1.61	17.43	26.42	27.51	1.09	4.14	17.61	0.18	1.04	
UH2	2.23	4.98	7.13	7.36	0.22	3.15	5.37	0.39	7.86	
UH3	2.35	2.43	1.85	4.92	3.08	166.31	3.99	1.56	64.20	

TOC and oil yield are related on the other side, it is obvious that oil yield and solid density should be related. Figure 3 shows such a relationship. The validity of this correlation has been confirmed as well by the validation samples, B4 and N2. The given correlation is an easy way that can be used to directly estimate the black shaleoil yield without the need to perform the tedious retorting process.

# ng process.

**Correlations validity** 

Samples B4 and N2 have verified and proved the validity of the strong correlations between solid density, TOC, and oil yield as we have seen. In addition, the validity of

#### CONCLUSIONS AND RECOMMENDATIONS

are desired and accuracy is not highly required.

The study has arrived at correlations that link between TOC, oil yield and the solid specific gravity. Such

the correlations has been tested mathematically as

shown in Table 3. The obtained results of TOC and oil

yield from using the correlations are not as reliable as

values obtained experimentally, especially for the lower

TOC samples. The average error has been evaluated to be 15.9%. The error is roughly inversely related to TOC.

However the correlations are accurate enough for certain

processes like oil shale processing for which rapid results

correlations provide convenient, nondestructive, and rapid means to approximately determine the TOC and the oil yield of the black shales of Duwi Formation by just measuring the specific gravity of the solid (organic plus mineral) part of the rock instead of the time consuming experimental work of determining TOC and oil yield. The obtained results of TOC and oil yield from the correlations are not as reliable as values obtained from the experimental work especially for the lower TOC samples. The average error has been evaluated to be 15.9%.

However, they are accurate enough for certain processes like oil shale processing where time and equipment restrictions do not allow experimental determination of the TOC and oil yield and rapid results are desired.

It is important to note that the samples used are not fresh samples and the coefficients of the correlations could be modified by further analysis using fresh core samples drilled in Duwi Formation. Also, in determining oil yield, using the standardized Fischer Assay method could be more reliable for developing the correlations which are expected to give more acceptable results.

#### **Conflict of Interest**

The authors have not declared any conflict of interest.

#### ACKNOWLEDGEMENTS

The authors express their gratitude to Dr. Mohammed Said, General Manager of StratoChem Services Company for his assistance in performing the TOC experiment used in this study. They would also like to thank the laboratory technicians of the Petroleum and Energy Engineering Department, School of Sciences and Engineering, the American University in Cairo; Eng. Shadi Azer, Mr. Samer Mina and Mr. Marawan Moussa for their generous help and support during performing the experiments.

#### REFERENCES

- Braun RL (1976). Nondestructive determination of oil yield of oil shale blocks. SPE-5961-MS.
- Crain ER (2013). Crain's petrophysical handbook. Retrieved December 2013, from Total organic carbon (TOC) basics: http://spec2000.net/11-vshtoc.htm
- El-Kammar M (1993). Organic and inorganic composition of the Upper Cretaceous- Lower Tertiary black shales from Egypt and their hydrocarbon potentialities. Cairo: Ph.D. Thesis, Faculty of Sciences, Cairo University, Egypt.
- Frost IC, Stanfield KE (1950). Estimating Oil Yield of Oil Shale from Its Specific Gravity. J. Anal. Chem. 22(3):491-492.
- McLendon TR (1985). A correlation for obtaining oil shale grade from water immersion specific gravity measurements. U.S. Department of Energy.
- Shaker MR, Shalaby SE, Elkewidy, TI (2014). Egyptian oil shale characterization and exploitation to produce oil and gas. J. Petroleum Mining Eng.17(1):1-10.

- Shaker MR (2014). Study on Oil Recovery from Egyptian Oil Shale Formations. Suez: M.Sc. Thesis: Faculty of Petroleum and Mining Engineering, Suez University, Egypt.
- Smith JW (1956). Specific gravity-oil yield relationships of two colorado oil-shale cores. Ind. Eng. Chem. 48(3):441-444.
- Smith JW (1958). Applicability of a specific gravity-oil yield relationship to green river oil-shale. Ind. Eng. Chem. 3(2):306-310.
- Tissot B, Welte D (1984). Petroleum formation and occurrence. Berlin: Springer Verlag.
- Tröger U (1984). The oil shale potential of Egypt. Berl. Geowiss. Abh., 50:375-380.

